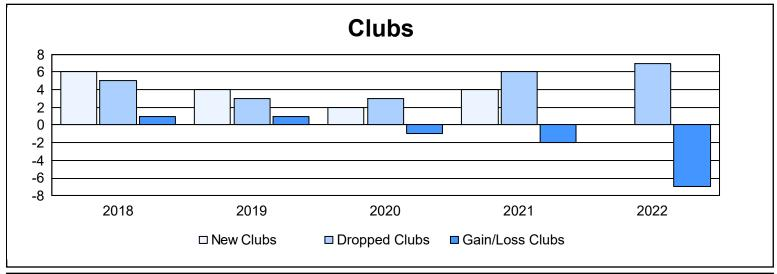
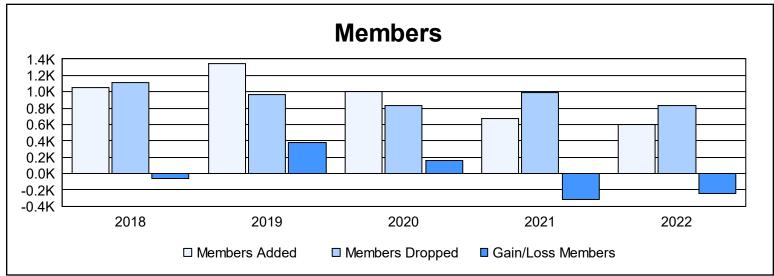
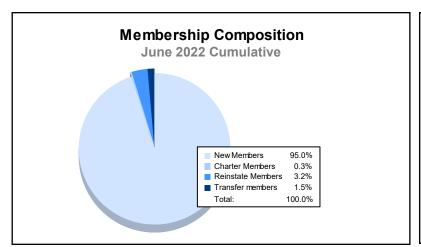
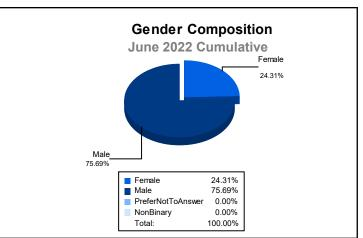
District 354 B As of June 2022 Cumulative

Year	New Clubs	Dropped Clubs	Gain/ Loss Clubs	New Members	Charter Members	Reinstate Members	Transfer Members	Total Member Added	Total Members Dropped	Gain/ Loss Members
2017-2018	6	5	1	815	166	68	6	1,055	1,112	-57
2018-2019	4	3	1	1,181	112	50	3	1,346	965	381
2019-2020	2	3	-1	874	93	29	4	1,000	837	163
2020-2021	4	6	-2	524	114	34	2	674	990	-316
2021-2022	0	7	-7	567	2	19	9	597	837	-240
Average	3	5	-2	792	97	40	5	934	948	-14









MBR0065 Page 2 of 2 9/12/2022 2:35:06PM